

COMPETITIVE PRICING

WITHOUT SACRIFICING QUALITY

CASE ERECTORS

Compact, Versatile, Economical, Easy to Operate...

- CASE ERECTORS
- Case Sealers
- Beverage Systems
- Edge Sealers
- PACK STATIONS



MAXIMUM 7 SERIES



COMPACT - VERSATILE - ECONOMICAL - EASY TO OPERATE

Shipping cartons are delivered to your plant "knocked-down" or flat and must be opened for loading. While this seems simple enough on the surface, finding the most efficient way to erect cases often is not. A.B. Sealer's MAXIMUM Series Automatic Case Erectors are a cost-effective alternative to hand forming or using cumbersome machines. They offer unique performance capabilities including:

- Speeds up to 15 cases per minute of rectangular or square cases in RSC, HSC, OR CSSC styles
- Operator-friendly design allows for rapid case-size changeover in minutes
- 100 KD case magazine designed for easy loading during machine operation
- Choice of sealers including pressure-sensitive tape or hot-melt glue adhesive
- "On-Demand" operation standard for total control of erected case output
- Intuitive operation makes start-up and training easy
- Accommodate the widest range of rectangular, square, RSC, HSC, and CSSC style cases
- Optional casters offer true portability for machine placement inside your plant

A.B. Sealer MAXIMUM Series Case Erectors have proven to handle the toughest applications in virtually every industry from food and pharmaceutical to consumer and industrial products. Robust standard case erector platforms are designed with simplicity, versatility, and ease of operation in mind. Individual customer specifications are easily incorporated in the machine platforms. Standard models feature:

- Compact designs that save valuable floor space
- Engineered simplicity reduces the number of moving parts for increased reliability
- Heavy-duty, plate-steel, side-belt drive assembly for positive case transfer

HOT MELT CASE ERECTOR

A.B. Sealer also has the Hot Melt Case Erector when you need glue instead of tape. The Hot Melt offers the same compact foot print as the MAXIMUM Series Erectors. A.B. Sealer's fully automatic Hot Melt Case Erector is capable of speeds up to 10 cases per minute with easy change-over which will allow for maximum production!

CES25 4-PACK/6-PACK ERECTOR & INSERTER

- 4/Packs and 6/Packs in one machine
- One incredibly compact footprint
- Baskets are conveyed in the upright position for easy loading
- Quick and easy adjustments





A.B. SEALER CASE ERECTOR STANDARDS

- Swing-Arm Stabilizer
- Obstruction Indicator
- On-Demand Cycling
- Door Safety Interlocks

OPTIONS

- Industrial-Duty Casters
- Automatic Filter Drain
- Low Tape Indicator
- Low Case Magazine Indicator
- Extended Case Magazine
- Stainless Steel Construction

MAXIMUM 5 SERIES



MAXIMUM 7 SERIES

MAXIMUM 5 SERIES

Minimum Case Width: 4.5 " Maximum Case Width: 14 " Maximum KD Case (L + W): 29 " Maximum Case Height: 34 " * *capability for larger cases



MAXIMUM 7 SERIES

Minimum Case Width: 8" Maximum Case Width: 22" Maximum KD Case (L + W): 44" Maximum Case Height: 37"* *capability for larger cases

Keep your lines flowing with A.B. Sealer's Case Erectors



HOT MELT CASE ERECTOR



HOT MELT CASE ERECTOR

Minimum Case Width: 6" Maximum Case Width: 14" Maximum KD Case (L + W): 28" Maximum Case Height: 30"* *capability for larger cases



STANDARD MACHINE SPECIFICATIONS

Controls

• PLC/Pneumatic Valve Bank

Air Consumption

• 90PSI, 18 CFM/cycle

Magazine Capacity

• Up to 100 cases depending on case construction

Bottom Close/Sealing

• Pressure-sensitive tape or hot-melt adhesive

Electrical Requirements

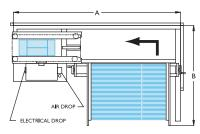
- 110VAC (10 amp total draw @ 110V)
- 220VAC for Hot Melt Glue Machine

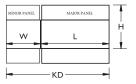
Right-Hand Orientation

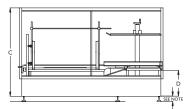
CASE SIZE CAPABILITIES & MACHINE DIMENSIONS

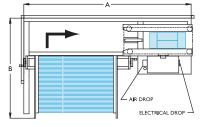
A.B. Sealer case erectors are available in both right-hand and left-hand discharge orientations.

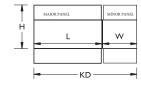
Left-Hand Orientation

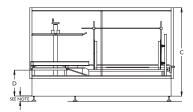












DIMENSIONS

MAXIMUM 5 SERIES

A: 90" B: 68.5" C: 80" D: 23.5"

MAXIMUM 7 SERIES

A: 112" B: 73.6" C: 88.4" D: 28"

HOT MELT CASE ERECTOR

A: 112" B: 67.85" C: 88.09" D: 26"

NOTE: Casters add 6 1/4" and adjustable footpads add 2" – 4 1/2".

Specifications and capabilities subject to change without notice. ©2022 A.B. Sealer, Inc. All Rights Reserved

PIRANHA ALSO AVAILABLE IN STAINLESS STEEL

- Robust and Simplistic Design
- Exact and Precise Sealing
- Professional looking packages
- Thicker Blade with deep sharp points which will cut consistently
- Single swipe seals, no wasting tape
- Also available in Stainless Steel





OTHER BLADES



The Piranha tape heads are the best on the market because of their simplicity, durability and affordability.



